Cascade CACG7242

PRODUCT NUMBER: CACG7242

COMBINATION GOLD SERIES

TECHNICAL SPECIFICATIONS		
Side drain		
Std. = Standard / Alt LF/RF Optional		
190 lbs		
53-78		
ELECTRICAL SPECIFICATIONS		
(2) 115v 20AMP GFCI Circuits		

BATHERS: 2		
INSTALLATION		
•	DECK (D)	
	UNDER MOUNT (U)	
•	ALCOVE (A)	
	FREESTANDING (F)	
	CLAWFOOT (L)	
	PEDESTAL (P)	

placement may vary

STANDARD FEATURES & ACCESSORIES for COMBINATION GOLD SERIES BATHS _

(1) 115v 20AMP GFCI Circuit

30 Air & Water Massage Jets Back Massage System(s) (6 Jets) Sole Soother Jets 🛞 Accumassage Back & Neck Jets $\ \oplus$

Inline Stainless Steel Heater

Ultra Flow Jets - -

Classic Air Jets (

PUMPS

1- 3.25 Hydropower 3-speed Pump 1.25 Air Power Variable Speed, Pulse & Wave heated Air Pump Quiet Pad Anti-Vibration Mounted Pump

HEATERS

Stainless Steel Electric Heater Warm Back Rest Tubing Zone

CONTROLS

Air Switch On/Off Control(s) For Hydro Pump & Chromatherapy Lighting Electronic Variable Speed Air Massage Control Automatic Purge & Dry Cycle Control 3 Speed Massage: High, Medium or Low

PURITY

HydroClean Water Purity System HydroCleanse

OPTIONAL FEATURES & ACCESSORIES

(Please type in the box below)

STANDARD ACCESSORIES

Chromatherapy Lighting

Deluxe Cable Drain - White, Biscuit, Bone, Brushed Nickel, Oil Rubbed Bronze, Polished Chrome

Jet & Control

Deluxe Cushion Pillow

EZ Level Base

FDA Recipe Non-Toxic Food & Beverage Grade Plumbing (primarily)

30 Point Quality Assurance Factory Test

REQUIREMENTS

Pump Locations: Select 2

Electrical: three 115v 20AMP GFCI Circuits

Drain and Grab Bars: Select Color / Finish

Tub should not be supported by the lip in any way.

Level tub & screw or glue EZ Level adjustable legs to sub floor. **CUT OUT DIMENSIONS:**

OVALS: A template will be provided

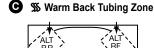
RECTANGLES: Subtract 1" to 1.5" from length & width for hole

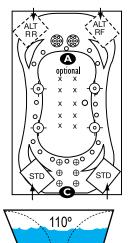
cut out size

EZ CLEAN CAST ACRYLIC LIMITED LIFETIME WARRANTY

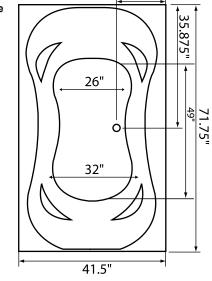


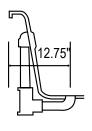
- A X HTT® Leg Therapy Air Massage System includes 10 Air Jets on the floor. Optional on Combo Plat and Combo Gold Series
- **B** X 6 Jet HTT® Back Massage System: N/A on Combo Series-Standard on Plat series

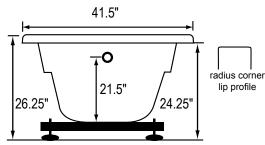




Backrest angle







Bath includes EZ Level Base

INSTALLATION WILL NOT REQUIRE MORTAR BEDDING

Some standard & most alternate pump locations may stickout past perimeter of the bath 1"-3". NOTE: Graphics may not be to scale. Specifications and features are subject to change without notice and are ± .25". All final measurements should be taken from tub on site. Access 18"x 18" or larger is required for each pump. Consult your contractor for installation requirements.